# 1.4 How to Prepare for the English Language Arts Section

The English Language Arts section consists of 57 multiple-choice questions that assess revising/editing skills and reading comprehension. These questions are aligned to the **New York State Next Generation English Language Arts and Mathematics Learning Standards**. The pages that follow provide tips for answering the revising/editing and the reading comprehension questions.

# **Overview of Revising/Editing Part A**

The language skills assessed in this section are based on the Language section of the New York State's learning standards for Grade 7, as well as skills or standards that may have been introduced in earlier grades. Each question directs you to read a sentence, a list of sentences, or a paragraph with numbered sentences. Then you are asked to address issues related to conventions of language or punctuation. Examples include

- selecting the best correction for an error
- identifying a sentence with an error
- improving the writing by combining sentences or revising part of a sentence



# Tips for Revising/Editing Part A

#### First, read the question.

For most items, read the question first rather than reading the text first so that you know what type of issue to look for while reading the text.

Next, read the text in the box and take notes on the issues you observe, while being mindful of time.

- ➤ Are there words, phrases, or sentences that are difficult to read due to an error in language usage or punctuation?
- ➤ Is there any part of the text that could be written more clearly, concisely, or precisely?
- Quickly mark up the text when you notice an issue. This may help you to select an answer option.
- ➤ Keep in mind that your notes should focus on the specific topic of the question.

### Plan your time.



➤ Before test day, plan how much time you will spend on Part A; this will help you to be efficient when answering each question on test day.

# SAMPLE QUESTIONS FOR REVISING/EDITING PART A

# Sample 1: Select the sentence that needs a revision.

Which sentence in the paragraph should be revised to correct an inappropriate shift in verb tense?

(1) For 14 years, James and his dad have had a tradition of attending Yankees games together, but James is leaving for college next week, and he is agonizing over the fact that attending school in Pennsylvania and working there over the summer meant no more games with his dad. (2) One night, as James is packing his clothes into boxes, he hears a soft knock on his bedroom door. (3) As soon as he opens the door, James sees what is in his dad's hands and feels a rush of joy. (4) His dad is holding a bus ticket for a trip home on a weekend in the spring so that father and son can attend a Yankees game together!

- A. Sentence 1
- **B.** Sentence 2
- C. Sentence 3
- D. Sentence 4



To determine the best revisions for this paragraph, read Sentence 1 in the paragraph. If a revision does not need to be made, continue reading each sentence and answer option until you find the correct answer.

# Sample 1 Explanation

(A) The sentence is written in the present tense; the verb "meant" shifts incorrectly into past tense. This verb should instead appear in the future tense, "will mean," since the verb refers to how things will be in the future. The corrected sentence will then read, "For 14 years, James and his dad have had a tradition of attending Yankees games together, but James is leaving for college next week, and he is agonizing over the fact that attending school in Pennsylvania and working there over the summer will mean no more games with his dad." The present tense, "means," could also be used, as James appears to be coming to this realization in present time. The use of "means" would make the corrected sentence read as follows: "For 14 years, James and his dad have had a tradition of attending Yankees games together, but James is leaving for college next week, and he is agonizing over the fact that attending school in Pennsylvania and working there over the summer means no more games with his dad."

# Sample 2: Identify a sentence with an error.

Which sentence in the paragraph contains an error in its construction and should be revised?

(1) In 2007, visitors to San Francisco, many of whom were attending an international design conference, had booked almost all of the city's hotel rooms. (2) Looking for a way to earn some extra money, three air mattresses were rented out by roommates Joe Gebbia and Brian Chesky. (3) The 27-year-olds put the mattresses in the loft of their apartment and charged \$80 a night, for which guests received a bed, breakfast, and internet access. (4) Soon the entrepreneurs realized that they could capitalize on their idea in a much bigger way, and they established Airbnb, a company that offers around 6 million rental listings in more than 100,000 cities worldwide.

- **E.** sentence 1
- F. sentence 2
- **G.** sentence 3
- H. sentence 4



To identify the sentence, read carefully while being mindful of time; don't just skim. The error could be anywhere in the paragraph.



Note that the error is specific to construction, which means it relates to how the words and phrases are placed in a sentence to convey (represent) the relationship between ideas.

### Sample 2 Explanation

**(F)** In sentence 2, the modifier "Looking for a way to earn some extra money" incorrectly modifies "three air mattresses" when it should modify "roommates Joe Gebbia and Brian Chesky." This error in construction can be corrected by making "roommates Joe Gebbia and Brian Chesky" the subject of the main clause and using the active voice. The corrected sentence will read "Looking for a way to earn some extra money, roommates Joe Gebbia and Brian Chesky rented out three air mattresses."

# Sample 3: Improve the writing by combining sentences or revising part of a sentence.

What is the **best** way to combine these sentences to clarify the relationship between ideas?

- (1) In 2019, 15-year-old Cori "Coco" Gauff defeated Venus Williams in the first round of Wimbledon.
- (2) Wimbledon is the world's most prestigious tennis tournament.
- (3) Gauff made history as the youngest player in almost 30 years to win a women's singles match at Wimbledon.
- **A.** Making history at the world's most prestigious tennis tournament in 2019, 15-year-old Cori "Coco" Gauff defeated Venus Williams, in the first round, making Gauff the youngest player in almost 30 years to win a women's singles match at Wimbledon.
- **B.** At the world's most prestigious tennis tournament, Wimbledon, 15-year-old Cori "Coco" Gauff made history in 2019 by defeating Venus Williams in the first round, making the teenager the youngest player in almost 30 years to win a women's singles match.
- **C.** In 2019, 15-year-old Cori "Coco" Gauff made history when she defeated Venus Williams in the first round of Wimbledon, becoming the youngest player in almost 30 years to win a women's singles match at the world's most prestigious tennis tournament.
- **D.** In 2019, history was made at the first round of Wimbledon, the world's most prestigious tennis tournament, when 15-year-old Cori "Coco" Gauff defeated Venus Williams to become the youngest player in almost 30 years to win a women's singles match.



To combine sentences, ask yourself

- 1. Are there any repeated words/ideas that can instead be used just once?
- 2. How are the different ideas connected? Do they represent a cause and effect, opposing ideas, a sequence, etc.?

#### Sample 3 Explanation

**(C)** This revision clarifies the idea that Gauff made history by becoming the youngest player in decades to win a women's singles match at Wimbledon and that she did so when she beat Venus Williams. The revision also explains that Wimbledon is the "world's most prestigious tennis tournament" in a way that is clear and logical.

#### **Overview of Revising/Editing Part B**

Questions in Part B assess your ability to read a text and then make decisions that improve the overall quality of the writing. The subjects presented in these texts will include historical and current events; people, places, and technology; and phenomena in the biological sciences, physical sciences, and social sciences. Each sentence is numbered so that you can quickly locate and refer to specific parts of the passage.

The text may contain errors such as

- language misuse
- missing or unnecessary supporting details
- missing or inappropriate transitional words, phrases, or sentences
- a missing or an unclear introductory statement or concluding statement
- confusing or illogical organization
- other errors related to language and writing standards



# Tips for Revising/Editing Part B

First, read the text carefully while being mindful of time; don't skim.

- You need to understand the author's purpose, main idea, and supporting details of the text in order to answer questions about how the text could be better developed and organized, which requires careful reading.
- ➤ You may notice sentences and paragraphs that seem confusing, illogical, unnecessary, disorganized, or generally difficult to read.
- ➤ Read the text first. Note that the order in which you should read the text and question(s) for Part B is different from Part A. In Part A, you should read the *question* first. In Part B, you should read the *text* first.

Next, read each question carefully, while being mindful of time.

- ➤ Refer back to the text and reread the relevant sentences or paragraphs that are mentioned in the question.
- ➤ You will also likely need to skim the sentence before and after the sentence that is referenced in a question.
- Consider each answer option, rereading the text as necessary (and as time permits). Determine whether the option represents the best revision.

Plan your time.



➤ Before test day, plan how much time you will spend on Part B; this will help you to be efficient when answering each question on test day.

# SAMPLE QUESTIONS FOR REVISING/EDITING PART B

# Learning to Embrace the Gap Year

- (1) The traditional academic plan for college-bound students in the United States is to complete high school in June and begin college courses in August or September, but some experts wonder whether this plan is appropriate for all students. (2) Young adults are still exhausted from attending secondary school. (3) They are sent to college with little to no transition time. (4) They struggle with a lack of direction, have minimal life experience, and are not adequately prepared to succeed. (5) Many students are simply starting college before they are ready.
- (6) A gap year is when a student takes a one- year hiatus from schooling for nonacademic activities. (7) This break in the academic track gives young adults a chance to explore possible program options, gain volunteer experience, and achieve personal growth. (8) Through a variety of opportunities, gap year participants can develop new skills and interests. (9) The break can also help prepare students for the challenges of college coursework by giving them additional time to mature. (10) Succeeding at the college level can be challenging at first, but when determined students adjust and employ good study habits, they will thrive.
- (11) Earning money can be a tempting choice, and some young adults may find that they no longer desire a college degree after entering the workforce. (12) While gap year critics do have a valid concern, a 2010 Wall Street Journal article cited research that found that "90% of students who took a gap year had returned to college within a year." (13) And the Gap Year Association, a worldwide accredited nonprofit that promotes the benefits of a gap year, maintains that "taking a structured gap year invariably serves to develop the individual into a more focused student with a better sense of purpose and engagement in the world."
- (14) The choice to take a gap year may not be for all students, but it could be the best path for some. (15) Students need to know that this is a good choice that will be supported if it is what they want. (16) Taking a gap year could help students become more successful as adults in their community.
- 1. Which sentence should follow sentence 5 to introduce the main claim of the passage?
  - **A.** Taking a gap year away from formal education to determine their personal aspirations is the answer for these students.
  - **B.** For some students, the benefits of taking a gap year after high school could significantly increase their chances of achieving collegiate success.
  - **C.** When students are academically and emotionally prepared, they are guaranteed to experience greater success in their higher education endeavors.
  - **D.** Students who take the time to mature and gain knowledge outside of the classroom will experience more satisfaction, purpose, and accomplishment in their life.

- **2.** Which revision of sentence 8 uses the **most** precise language?
  - **E.** Through different experiences and discoveries, gap year participants can develop new skills and interests.
  - **F.** Through a range of opportunities and training, gap year participants can develop new skills and interests.
  - **G.** Through internships, work, travel, or volunteerism, gap year participants can develop new skills and interests.
  - **H.** Through a variety of jobs, programs, and charities, gap year participants can develop new skills and interests.
- **3.** Which sentence should be added before sentence 11 to introduce the ideas in the third paragraph (sentences 11 13)?
  - **A.** Some gap year opponents worry that young adults who take a break from academia for activities such as a job may never return.
  - **B.** In addition to helping students become better prepared for college, a gap year could be useful to those with financial constraints.
  - **C.** Students complain that there is not enough time between high school and college to earn money for college.
  - **D.** There is growing concern among some experts that a gap year may be too expensive for many students to even consider.

#### Sample 1 Explanation

**(B)** Option B is the best sentence to follow sentence 5 and supports the main claim. This sentence clearly states the claim in that the gap year can lead to success in college for some, but not all, students (as revealed in sentence 14). This idea is developed throughout the passage by explaining what a gap year is and how it benefits students.

#### Sample 2 Explanation

**(G)** Option G uses the most precise language and is the correct response. The imprecise reference in sentence 8 to "a variety of opportunities" is replaced with the more specific and precise reference to what these opportunities entail. They may be "internships, work, travel, or volunteerism."

#### **Sample 3 Explanation**

**(A)** Option A is the correct sentence to add before sentence 11. The third paragraph introduces, and then refutes, a counterclaim about gap years in that they may encourage young people to forgo college entirely. This sentence clearly introduces this counterclaim that the paragraph elaborates on and then refutes with evidence.

# **Overview of Reading Comprehension**

This section assesses your ability to read and comprehend up to six texts of both literary and informational genres, which may include any of the text types listed below.

# Informational genre may include

expository/explanatory texts

argumentative texts

functional text in the form of:

- personal essays
- speeches
- opinion pieces
- · essays about art or literature
- biographies
- memoirs
- journalism
- historical, scientific, technical, or economic accounts written for a broad audience

# Literary genre may include poetry adventure stories historical fiction mysteries myths science fiction realistic fiction allegories parodies satire creative nonfiction



# **Tips for Reading Comprehension**

# Read the text carefully while being mindful of time; don't skim.

- ➤ Read the text carefully to ensure you have an accurate and textbased understanding of both the big ideas and important details.
- Monitor your comprehension while you read; if a sentence or paragraph is confusing, try quickly rereading it.

#### Take notes.

➤ Jot *brief* notes to identify important details, summarize ideas, etc., while reading the text in its entirety.

# Read the question carefully.

- ➤ Read the question carefully so that you clearly understand what the question is asking. For example, do you need to focus on details in just one paragraph or multiple paragraphs?
- ➤ If time permits, reread the relevant part or parts of the text.

# Try to determine the answer before reading the answer options.

- ➤ Think of the answer before reading each option. Then read each answer option, eliminating ones that definitely seem incorrect, and choose the one that best matches your thinking.
- ➤ Base your answers only on the content of the text (and associated images or graphics where relevant). Do not depend on your prior knowledge of the topic.

#### Plan your time.



➤ Before test day, plan how much time you will spend on each of the texts and their related questions in the Reading Comprehension section; this will help you to be efficient when answering each question on test day.

# Sample Questions for Reading Comprehension

# Snoozing While Soaring

- 1 Certain types of birds soar for hundreds of miles, over land, over sea—and never stop to rest.

  That kind of endurance seems impossible to us, since we as people need time to rest and sleep.

  Researchers set out to learn how birds could fly for such long distances without restorative rest.

  They found that for some birds, settling in for a good night's rest is not always a necessity.
- In 2013 Felix Liechti and his research colleagues at the Swiss Ornithological Institute published results of a study about the flight habits of Alpine swifts, small birds that migrate annually between Europe and Africa. Liechti and his team fitted the birds with small electronic tags that recorded the birds' acceleration and their pitch, or angle relative to the ground. The data revealed that the birds remained completely airborne during their time in Africa, a period of over 200 days. Since all animals require sleep, the researchers inferred that the birds slept from time to time on their long journey. However, since the electronic tags recorded only movement such as gliding or flying, and not brain waves, the question of whether birds sleep during flight remained unanswered.
- Researcher Niels Rattenborg from the Max Planck Institute for Ornithology also delved into this question. In a 2006 article Rattenborg explained that it was theoretically possible that birds could undergo a certain type of sleep while flying. Like mammals, Rattenborg explained, birds experience different types of sleep, including slow-wave sleep (SWS). Rattenborg argued that SWS during flight is plausible because SWS can happen in one hemisphere of the brain at a time, leaving half of the brain essentially awake while the other half sleeps. The eye associated with the "awake" hemisphere can still function, allowing a bird to see where it is going. Rattenborg decided that electroencephalogram (EEG) recordings of birds' brain waves would ultimately be necessary to determine whether a bird can actually sleep in flight.
- 4 Eventually, Rattenborg and his team were able to create an experiment to prove this theory by studying frigatebirds from the Galápagos Islands. These enormous birds are good subjects for avian-sleep research because they fly far out to sea to hunt fish. However, unlike many seabirds, they cannot land on the water to rest because the physical build of their body—long wings, poorly webbed feet, and minimal feather waterproofing—makes them unable to take off again from the surface of the water. Rattenborg concluded that they must remain in flight for up to two months at a time.
- In an article from 2016, Rattenborg outlined the team's research methods and conclusions. The team humanely implanted EEGs on the skulls of several frigatebirds. After analyzing the EEG readings of the birds while in flight, the team determined that the frigatebirds slow-wave slept for about ten seconds at a time at points when the birds were gliding upward via warm air currents, typically the safest part of the flight. While in flight the birds slept for only 45 minutes a day, which is just enough rest for the birds to function during these long flights. They later recovered from the stress of going with very little sleep when they rested for approximately twelve hours each day back on land.
- 6 Using EEG recordings, Niels Rattenborg solved the puzzle of when birds sleep while traveling long distances. His evidence proved that his theory was correct, and the birds proved themselves to be the ultimate multitaskers as they manage sleep and flight at the same time.

**1.** Read this sentence from paragraph 1.

# That kind of endurance seems impossible to us, since we as people need time to rest and sleep.

The words "endurance" and "impossible" in the sentence convey

- **A.** amazement about the physical capability of birds to remain in flight for extended periods of time over long distances.
- **B.** uncertainty about the conditions that allow birds to stay in flight for extended periods of time without rest.
- **C.** excitement about the opportunity to share research into how birds fly for extended periods of time.
- **D.** skepticism about discovering how birds can fly for extended periods of time with little or no rest.
- **2.** Which sentence from the passage **best** supports the idea that birds seem to be capable of making prolonged flights without sleeping?
  - **E.** "The data revealed that the birds remained completely airborne during their time in Africa, a period of over 200 days." (paragraph 2)
  - **F.** "In a 2006 article Rattenborg explained that it was theoretically possible that birds could undergo a certain type of sleep while flying." (paragraph 3)
  - **G.** "Rattenborg decided that electroencephalogram (EEG) recordings of birds' brain waves would ultimately be necessary to determine whether a bird can actually sleep in flight." (paragraph 3)
  - **H.** "While in flight the birds slept for only 45 minutes a day, which is just enough rest for the birds to function during these long flights." (paragraph 5)

- **3.** Which statement **best** summarizes the conclusions of the studies presented in the passage?
  - **A.** Scientists used monitoring devices to determine that the seconds when migratory birds glide upward in warm air currents are safest for slow-wave sleep.
  - **B.** Using monitoring devices, scientists confirmed that migratory birds sleep for an extremely short amount of time while in flight and recuperate by sleeping for an extended period of time after they land.
  - **C.** Scientists used monitoring devices to determine that migratory birds require significantly less sleep than many other animals and to show that the birds use only one hemisphere of their brain while flying.
  - **D.** Using monitoring devices, scientists confirmed that some types of migratory birds rely on slow-wave sleep cycles in order to stay in flight for extended periods of time.
- **4.** The overall organizational structure of the passage allows the author to
  - **E.** contrast the significance of research findings related to small migratory birds with those related to large migratory birds.
  - **F.** compare the in-flight sleep patterns of the various types of birds examined in several studies.
  - **G.** emphasize the role of technology in studying sleep patterns of birds in flight.
  - **H.** illustrate how researchers acquired a better understanding of the sleep patterns of birds in flight.

#### Sample 1 Explanation

(A) Option A is the correct response because it explains that the words "endurance" and "impossible" convey amazement at the birds' ability to remain in flight for so long without resting—as opposed to human beings, who "need time to rest and sleep" (paragraph 1). Specifically, the word "impossible" implies a sense of wonder or disbelief at the birds' endurance, which allows them to continue flying for hundreds of miles without stopping. The words "endurance" and "impossible" support the idea expressed later in the passage that these birds are the "ultimate multitaskers" (paragraph 6).

#### Sample 2 Explanation

**(E)** Option E best supports the idea that birds seem to be capable of making prolonged flights without sleeping, because it expresses the idea that the birds "remained completely airborne" during "a period of over 200 days" (paragraph 2). This information is significantly more precise than the information in the other answer options. Therefore, option E provides more compelling evidence to support the idea in the question than the other answer options provide.

#### **Sample 3 Explanation**

**(D)** Option D best summarizes the conclusions of the studies presented in the passage. While all the options include some important details about the study of migratory birds, option D accurately states the key conclusion of these studies, which is that these birds "rely on slow-wave sleep cycles in order to stay in flight for extended periods of time" (paragraph 5). Option D's emphasis on the key conclusion rather than on key details makes it the correct response.

#### **Sample 4 Explanation**

**(H)** Option H best explains the effect of the overall structure of the passage. The passage presents an unresolved question in paragraph 2, while paragraph 3 explains one researcher's attempt at seeking an answer to the question. Paragraph 4 describes the bird the researchers chose due to its physical makeup and feeding habits. Paragraphs 5 and 6 illustrate the details and outcome of the study, revealing the researchers' conclusion. Therefore, the overall structure of the passage illustrates how researchers improved their understanding of the sleep patterns of birds in flight.

# 1.5 How to Prepare for the Math Section

The Math section consists of word problems and computational questions in either a grid-in or multiple-choice format. There are five grid-in questions and 52 multiple-choice questions. The Math questions involve application of mathematical skills, mathematical terms, and general concepts from the **New York State Next Generation English Language Arts and Mathematics Learning Standards**. The SHSAT Math items will require you to apply familiar Math skills to complex, multi-step problems.

The following pages outline a variety of tips to help you prepare for taking the Math section on the SHSAT. They include the following:

- tips to improve your Math skills in Math topics you need more practice with
- tips to familiarize you with expectations that are specific to the SHSAT and may therefore be different from other Math tests you take
- tips for answering multiple-choice Math questions
- tips for answering Math grid-in questions

**Note:** Answers and explanations for all the Math sample items can be found on pages 23–25.

Math questions on the Grade 8 test forms are based on the New York State's learning standards through Grade 7. Math questions on the Grade 9 test forms are based on material through Grade 8.



# **Tips to Improve Your Math Skills**

**Review Math resources.** 

Use your Math textbook, seek out other Math resources at school or at your local library, or ask your teacher to recommend resources for you to use.

Practice solving Math questions every day. Solve both basic and challenging questions.

- ➤ Basic questions reinforce Math skills such as simplifying fractions and applying the concepts of statistics.
- More challenging questions require setting up complex equations with multiple steps. They may also require using various types of Math skills. For example, you may use fractions, solve equations, and apply your knowledge of statistics to answer one question.
- ➤ If you are unsure of how to answer a question, skip it and return to it after answering the other questions. You may have a better idea of how to solve a problem after completing other questions.



# Things to Keep in Mind While Preparing for the Math Section

Use mathematical terms, symbols, and formulas used in class until you are comfortable using them.

- ➤ You must know the meanings of mathematical terms that are appropriate for your grade level, such as "parallel" and "perpendicular," as well as the symbols that represent those terms.
- ➤ You can find mathematical terms, symbols, and formulas, such as those for perimeter and area of different figures, in the materials for your Math classes and online in the Grade 7 and 8 New York State Next Generation English Language Arts and Mathematics Learning Standards.
- ➤ Definitions and explanations for terms, symbols, and formulas will NOT be given in the test booklet. Practice using them to solve questions until you have committed the formulas to memory and can use them with ease.

Do not use a calculator when solving questions.

➤ The use of calculators is **not** permitted while taking the SHSAT.

Plan your time.



➤ Before test day, plan how much time you will spend on the Math section; this will help you to be efficient when answering each question on test day.



# **Tips for Solving Math Problems**

Read each question carefully.

- ➤ Read carefully so that you accurately set up complex problems using *all* the important information from the question.
- ➤ Mark up the question, as in Sample 1, to ensure you include all the information when solving the problem.
- ➤ Change words from the question into mathematical symbols (as noted in Sample 1 and Sample 2).

# Sample 1

+ x, x+1 = -15

The sum of two consecutive integers is -15 If 1 is added to the smaller integer and 2 is subtracted from the larger integer, what is the **product** of the two resulting integers?

Change words from the question into mathematical symbols.

#### Sample 2

J 2K J-5

Jenny starts a game with twice as many marbles as Keiko Jenny gives Keiko 5 marbles but she still has 10 more than Keiko. How many marbles did Jenny have to start with?

- **A.** 25
- **B**. 30
- **C.** 35
- **D.** 40

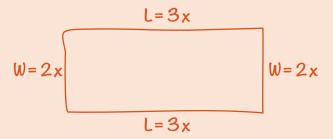


Mark up the question to prepare for solving the problem.

Draw figures or diagrams for questions that do not have them.

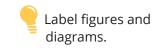
➤ Draw figures or diagrams, like in the example below, to help you visualize what the question is describing.

# Sample 3



The perimeter of a rectangle is 510 centimeters. The ratio of the length to the width is 3:2. What are the dimensions of this rectangle?

- **E.** 150 cm by 105 cm
- **F.** 153 cm by 102 cm
- **G.** 158 cm by 97 cm
- **H.** 165 cm by 90 cm



Take one step at a time.

➤ Some questions ask you to combine a series of steps. Write out one step at a time, like in the example below, to solve multi-step problems.

# Sample 4

1 dollar = 7 lorgs 1 dollar = 0.5 dalt

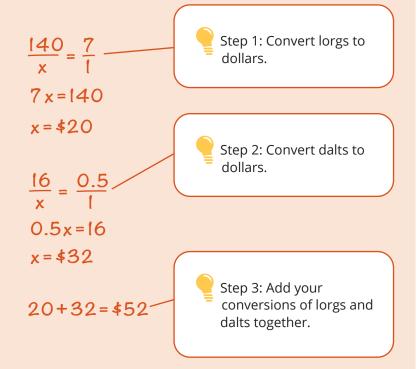
Malik has 140 lorgs and 16 dalts. If he exchanges the lorgs and dalts for dollars according to the rates above, how many dollars will he receive?

**A.** \$28

**B**. \$52

**C.** \$182

**D.** \$282





# **Tips for Math Multiple-Choice Questions**

Most multiple-choice questions should be done by working out the answer.

➤ Solving the problem *before* looking at the answer options is more effective than looking first at the answer options and *then* trying to estimate the accuracy of each one to get to the correct answer.

It is best to solve problems on paper (rather than just in your head) and to focus on *solving* rather than *selecting*. ➤ When you get an answer, look at the choices listed. If your answer is included among the choices, and you believe it to be the correct answer, mark it. If it is not, reread the question and solve it again.

► If your answer is not among the answer options, consider other ways to write your answer. For example,  $\frac{5}{9}(3 + x)$  is equivalent to all of the following:  $\frac{5(3 + x)}{9}$  and  $\frac{5}{3} + \frac{5}{9}x$  and  $\frac{5}{3} + \frac{5x}{9}$ .

➤ If your answer is still not among the answer options, make your best guess and/or come back later if you have time.

# Sample 1 Explanation

If x is the smaller consecutive integer, then x + 1 is the larger consecutive integer. Use their sum -15 to find x:

$$x + (x + 1) = -15$$
  
 $2x + 1 = -15$   
 $2x = -16$   
 $x = -8$ 

The two consecutive integers are -8 and -7. One is added to the smaller integer: -8 + 1 = -7.

Two is subtracted from the larger integer: -7 - 2 = -9.

Find the product:  $-7 \times -9 = 63$ .

## **Sample 2 Explanation**

**(D)** Set up some equations.

Jenny (J) has twice as many marbles as Keiko (K): J = 2KJenny gives Keiko 5 marbles, so now they each have: J - 5 and K + 5 marbles. Jenny still has 10 more than Keiko: J - 5 = (K + 5) + 10


To find how many marbles Jenny had to start with, solve J = 2K for K and substitute that into the second equation:

In equation J = 2K, solve for K:  $K = \frac{J}{2}$ . Substitute  $\frac{J}{2}$  in for K. J - 5 = (K + 5) + 10  $J - 5 = (\frac{J}{2} + 5) + 10$   $J - 5 = \frac{J}{2} + 15$  $\frac{J}{2} = 20$ 

J = 40 marbles

# **Sample 3 Explanation**

**(F)** Let 2x = the width and 3x = the length. Draw the rectangle to help visualize.



Since 2w + 2I = P, we get

2(2x) + 2(3x) = 5104x + 6x = 510

10x = 510

*x* = 51

2x = 102cm and 3x = 153 cm

# Sample 4 Explanation

**(B)** Use proportions to make the conversions:

# Lorgs to dollars:

$$\frac{140}{x} = \frac{7}{1}$$

$$7x = 140$$

# **Dalts to dollars:**

$$\frac{16}{x} = \frac{0.5}{1}$$

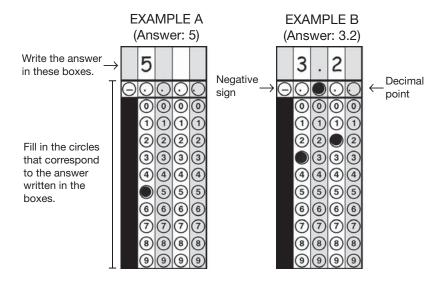
$$0.5x = 16$$

**Total dollars** = 20 + 32 = \$52

# **How to Complete Math Grid-In Questions**

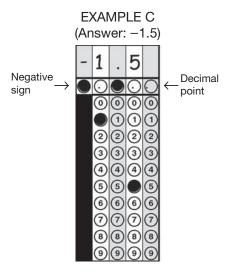
The Math section includes five grid-in questions for which students must solve computational questions and provide the correct numerical answer rather than selecting the answer from multiple-choice options.

- ➤ The grid for each question is made up of five columns. When you record your answer in the grid, begin on the left.
- ➤ For each grid-in question, write your answer in the boxes at the top of the grid.
- ➤ Print only one number or decimal symbol in each box. Use the "." symbol if your response includes a decimal point.
- ➤ Fill in the circle under the box that matches the number or symbol that you wrote.

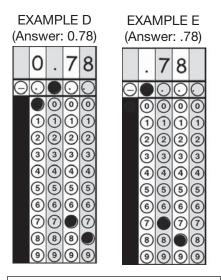


# How to Answer Math Grid-In Questions (continued)

➤ The first column on the left of the grid is ONLY for recording a negative sign, as in **Example C**. If your answer is positive, leave the first column blank and begin recording your answer in the second column.




➤ When your answer includes a decimal, make sure to fill in the circles that match all parts of your answer. For example, if your answer is 0.78, fill in the circles under the 0, ".", 7, and 8, like in **Example D**. Note that an answer displaying .78 will also be accepted as correct, like in **Example E**.




**Examples D and E** show acceptable ways to grid the same answer.

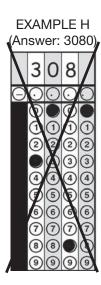
# How to Answer Math Grid-In Questions (continued)

➤ Do not leave a box blank in the middle of an answer. If there is a blank in the middle of your answer, it will be scored as incorrect. For example, if your answer is 308, **Example F** is the acceptable way to grid in your response. In **Example G**, there is a space between the 3 and the 8 rather than a 0—this is an unacceptable way to grid in your response and will be scored as incorrect.





➤ Do not fill in a circle under an unused box, as in **Example H**. The answer recorded in Example H will be scored as 3,080 because the circle in the last column for 0 is filled in, even though the intended response is 308.



# **Important Notes about Grid-Ins**

- ➤ For your answer to be scored, the circles in the grid must be filled in.
- ➤ If you write an answer in the boxes but do not fill in the circles in the grid, your answer will be scored as incorrect.
- ➤ If your answer written in the boxes does not match how you have filled in the circles, your score will be based on how you have filled in the circles, like in Example H.
- ➤ If there is more than one circle filled in for a column, you answer will be scored as incorrect.
- ➤ A complete numerical response that is correct will be scored as correct, even if you accidentally begin recording in the wrong column.
- ➤ If you accidentally add a decimal point (with no additional values or zeros) after a whole number, your answer will be scored as that whole number. For example, if your answer is 5, as in Example A, an answer that is filled in as 5. or 5.0 will be considered an answer of 5 in scoring.